RoHS Compliance

Document No. :

Date : 2021/11/9 Page : 1 OF 10

SPECIFICATIONS

Messrs.

MYT

Approved by		

Product	CRYSTAL UNIT
Type of Holder	CM315D
Nominal Frequency	32.768 kHz
Customer's Part Number	
Our Part Number	CM315D32768DZBT

Sales CITIZEN FINEDEVICE CO., LTD. Miyota Works. Micro Devices Division.

Manufacturer 4107-5, MIYOTA, MIYOTA-MACHI, KITASAKU-GUN, NAGANO, 389-0295, JAPAN

TEL: +81-267-31-1111 FAX: +81-267-31-1129

Approved	Checked

CONFIDENTIAL

Revision History

Document No. :

Date : 2021/11/9 Page : 2 OF 10

					OF 10
Record		Page	Section	Changes	Prepared
Revision number					
1 st	2021/11/9				
					- :
<u> </u>	1				

Document №

Date : 2021/11/9 Page : 3 OF 10

1. Scope

The specifications are applicable to the crystal unit to be supplied by CITIZEN FINEDEVICE CO., LTD.

- 1.1 If something defined ambiguously or undefined in document happened, Any question arising out of the specifications or any matter undefined shall be settled through mutual consultations between both parties.
- 1.2 The specifications does not include product testing data.

 The contents except electrical specifications and dimensions are subject to change without prior notice.
- 1.3 The product is not intended to be incorporated in any equipment requiring extremely high reliability such as life supporting system.

2. Electrical Specifications

2.1	Nominal Fred	nuencv	32.768	kHz

2.2 Operating Temperature Range
$$-40 \sim +85 \,^{\circ}\text{C}$$

2.3 Storage Temperature Range
$$-55 \sim +125 \,^{\circ}\text{C}$$

2.4 Frequency Tolerance	±20ppm Max. at 25°C
-------------------------	---------------------

2.5 Frequency Tolerance over Turnover Temp.; 25 ± 5 °C

Operating Temperature Range Temp.Coefficient: -0.034 ± 0.006ppm/°C

2.6 Equivalent Series Resistance $70k \Omega$ Max.at 25° C

2.7 Insulation Resistance 500M Ω Min./DC100V \pm 15V

2.8 Shunt Capacitance 0.95pF Typ

3. Test Conditions

3.1 Load Capacitance 6.0pF

This Load Capacitance has been fixed on customer's

request.

3.2 Level of Drive 1µW Max.

Date : 2021/11/9 Page : 4 OF 10

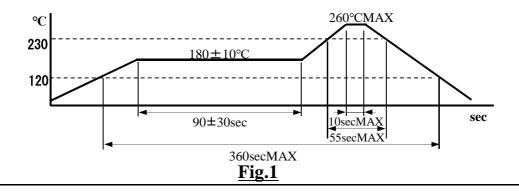
4. Mechanical and Environmental Tests

	Test Name	Test Conditions	Criteria No.		
1.Mechanical Tests					
1-1	Shock	Drop 3 times from the height of 75 cm onto hard wooden board with thickness of 3 cm.	A		
1-2	Vibration	Vibration Frequency: 10 to 500 Hz, 1.5mm, full wave, or acceleration 10G,			
		Cycle: 1.5 minutes, Direction: X.Y.Z.	A		
		Time: 2 hours in each direction, for 6 hours in total.			
1-3	Strength	Weight 9.8N on the center of sample with R 0.5 bar 10 seconds.	С		
1-4	Solderability	After applying RMA flux, dip in solder. Dipping Time : 5 ± 0.5 seconds.	D		
		Soldering Temperature : $230\pm5^{\circ}$ C			
1-5	Reflow Soldering	See Fig.1 reflow condition.	В		
	Heat Resistance				
1-6	Sealing Tightness	Leak rate shall be measured by using Helium Leak Detector.	Е		
2. I	Environmental Te	sts			
2-1	Storage In	Expose the sample in an inoperative mode to 500 hours at -40° C	A		
	Low Temperature				
2-2	Storage In	Expose the sample in an inoperative mode to 500 hours at $+85^{\circ}$ C	В		
	High Temperature				
2-3	Humidity	Expose the sample in an inoperative mode to 500 hours at $+65^{\circ}$ C, and 95%RH.	В		
2-4	Thermal Shock	Subject the sample to 5 temperature variation cycles at -40°C for 30 minutes	A		
		and +100°C for the next 30 minutes in each cycle.			

Criteria

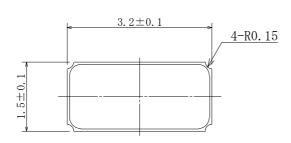
Citeria	
Criteria No.	Criteria
A	Any variation between the pre- and post-test frequencies shall remain within ±5ppm.
	Any variation between the pre- and post-test the equivalent series resistance shall remain within $\pm 20\%$ or $\pm 15 k\Omega$.
В	Any variation between the pre- and post-test frequencies shall remain within ±10ppm.
	Any variation between the pre- and post-test the equivalent series resistance shall remain within $\pm 20\%$ or $\pm 15 k\Omega$.
С	After each test, no visible damage, nor the hermetic seal break down.
D	At least 90% of each dipped area shall be covered by fresh solder.
Е	1×10 ⁻² Micro Pa•m ³ /s Max.

lophi Measurements should be taken place at $25\pm2^{\circ}$ C after each test, the samples shall be left at 25° C for one to two hours.



Date : 2021/11/9 Page : 5 OF 10

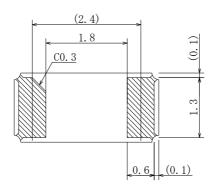
5. Dimensions



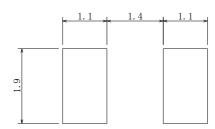
(unit:mm)







6. Solder Pad Layout



7. Marking Standards



y: The last digit of production year.

m: Production month.(See Table 1)

###: Lot.No.

Table 1

Table 1							
Month	1	2	.,,	9	10	11	12
Code	1	2		9	X	Y	Z

Date : 2021/11/9 Page : 6 OF 10

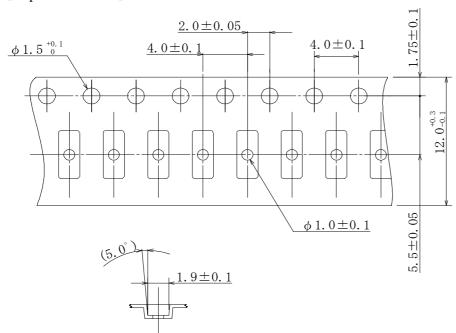
8. Tape and Reel Packaging

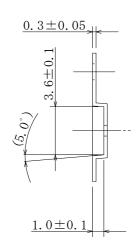
(unit:mm)

(1) Taping Specification

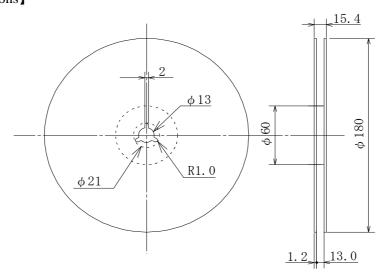
Conforming to JIS C 0806-3

[Tape Dimensions]





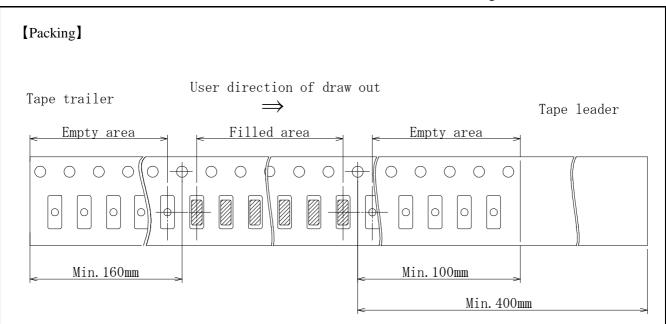
[Reel Dimensions]



Material(Carrier tape) : Black conductive PS

Material (Cover tape) : Clear PE Material (Reel) : PS

Date : 2021/11/9 Page : 7 OF 10



(2) Inner Carton

[Items shown on the Bar Code Label]

- * Customer P/N
- * Lot.No.
- * CITIZEN P/N
- * Ctl No

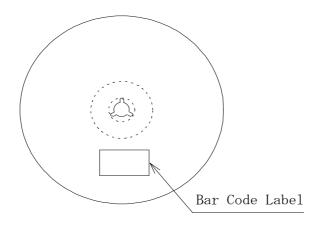
* Date Code yy: The last 2 digits of shipment year

ww : Week Code

* Quantity

* Country Code CN = China / JP = Japan

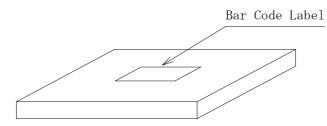
[Reel]



Document № :

Date : 2021/11/9 Page : 8 OF 10

[Inner Carton for 1 reel]



(3)Quantity

3000pcs/reel

9. Storage Condition

9.1 Storage Condition Temperature $5 \sim 35^{\circ}$ C

Humidity $45 \sim 75\%$

9.2 Warranty Period Twelve months

10. Manufacturer

(Domestic) CITIZEN FINEDEVICE CO., LTD. Miyota Works.

4107-5, MIYOTA, MIYOTA-MACHI, KITASAKU-GUN, NAGANO, 389-0295, JAPAN

TEL: +81-267-31-1111

Country of Origin: JAPAN

(Oversea) MASTER CROWN ELECTRONICS (WUZHOU) LIMITED.

No8 BUILDING 137.XINXING ER ROAD, WUZHOU, GUANGXI, CHINA

TEL: +86-774-3863148

Country of Origin: CHINA

11. Ozone Depleting Substance (ODS)

This Product does not use the class I ODS for any of production processes or for component parts.

^{*} These manufacture are under the control of CITIZEN FINEDEVICE CO., LTD.

Date : 2021/11/9 Page : 9 OF 10

12. Handling Notes

12-1 When dropped by mistake

The crystal products are designed and manufactured to satisfy the test criteria for shock and vibration. Be sure, however, to check the product's performance before use in the event that they receive excessive shock, for example, by dropping onto the floor.

12-2 Mounting crystal units onto circuit board

When using an automatic loading mounter, test and confirm that no damage has been caused to the characteristics of crystal units before mounting. In case that the boards need to be separated after mounting crystal units, be careful that the bending stress does not affect the product characteristics or solder junction areas.

12-3 Cleaning

- (1) Crystal products may be affected and destroyed at worst by ultrasonic cleaning. Be sure that your cleaning process does not affect the functionality of crystal product prior to use.
- (2) The use of inappropriate cleaning fluid may cause damages to crystal products. Please be sure to check suitability of the cleaning fluid in advance.

12-4 Storage

Storage of crystal products under higher temperature or high humidity for a long term may affect frequency stability or solderability. Be sure to store the products under the normal temperature and humidity without exposing to direct sunlight and dew condensation. Storage period should be within 6 months if possible, and mount the products as soon as possible after unpacking.

12-5 Replacement

If the defect is caused by our company within 12 months from the delivery time, we provide the replacement free of charge.

Date : 2021/11/9 Page : 10 OF 10

13. Note

13-1 CITIZEN FINEDEVICE CO., LTD. does not assume any liability for any defect arising from improper use of the product beyond the specifications provided.

- 13-2 CITIZEN FINEDEVICE CO., LTD. does not assume any liability for any damage, loss or infringement of third partys' rights including industrial property rights or other related rights, which may result from the use of the product in this specifications.
- The product in this specifications is designed to be used for general electronic equipment, and not intended to be incorporated in any medical equipment or safety control device requiring high reliability, where product defect may threaten human life and body, or may damage a property. CITIZEN FINEDEVICE CO., LTD. may decline your purchase request if the product is planned to be used for such applications, and does not assume any liability for any damages or loss arising from the use for the applications.